

# SINGLE-CARTRIDGE HIGH FLOW RATE FILTER VESSEL **HFU SERIES**



## FILTER TO BE FITTED WITH

Consumable or metal Poromesh® HFU cartridges: 20", 40" or 60", Ø6" (152mm) (sheet FTQ/1CP/03E/A)

## DESCRIPTION

- Types of closure
  - By V-clamp
  - By swing bolts ►
- Easier to maintain than multi-cartridge filters (type LBV or CDF)
- Adjustable feet available
- Material: 316L stainless steel (wetted parts)
- Seal: EPDM, Viton or Nitrile.
- Connections: massive flanges or SMS
- **Operating conditions** ►
  - Pressure:
    - ▶ 10 bar max. at 60°C for versions with V-clamps
    - 10 bar max. at 100°C for versions with swing bolts ►

ATEX marking: on request

#### **OPTIONS ON REQUEST**

- Taps for differential pressure gauges
- Horizontal filter vessel (well suited to long cartridges: 60")

APPLICATION : Liquids, group 1 and 2 as per PED 2014/68EU

#### **CODING SYSTEM**

4CA	1HFU	2	B	E	MR	L
Cartridge filter	N° of cartridges	Cartridge length	Type of connection	Seal	Type of closure	Adjustable feet
		2: 20" 3: 30" 4: 40" 6: 60"	F80: DN80 flange F100: DN100 flange S76: SMS 76 S104: SMS 104	E: EPDM V: Viton N: Nitrile	_ : V-clamp MR: Swing bolts	

AS A MANUFACTURER, we can adapt the filters to your particular conditions. Our Design Office can design filters adapted to your usages.

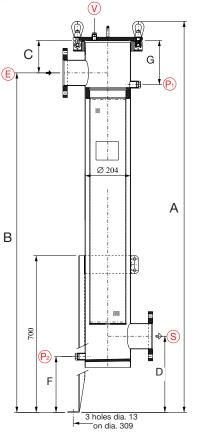


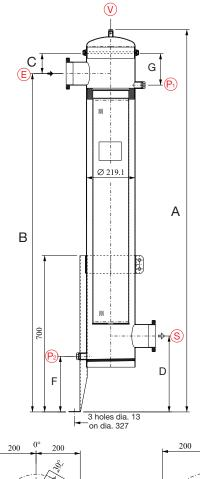
# SINGLE-CARTRIDGE HIGH FLOW RATE FILTER VESSEL

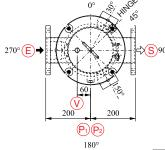
# **DIMENSIONS AND CONNECTIONS**

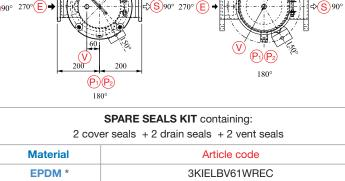
Model	<b>A*</b> (mm)	<b>B*</b> (mm)	<b>C</b> (mm)	<b>D</b> * (mm)	<b>F*</b> (mm)	<b>G</b> (mm)	Weight (kg)	Vol. (L)	Inlet/Outlet	Vent V	Drain P1 P2
4CA1HFU20 (V-clamp)	1207	1010	90	340	249	141	42	34			
4CA1HFU20 (swing bolts)	1240	1010	145	340	249	197	52	29	DN80 PN10 (massive flanges) or 3/8" DN100 PN10 BSP		
4CA1HFU30 (V-clamp)	1482	1285	90	340	249	141	46	45			
4CA1HFU30 (swing bolts) 4CA1HFU40 (V-clamp)	1515	1285	145	340	249	197	56	38		3/4" BSP	
	1712	1515	90	340	249	141	50	53	(massive flanges) or	female	female
4CA1HFU40 (swing bolts)	1745	1515	145	340	249	197	60	45	SMS76 or SMS104		
4CA1HFU60 (V-clamp)	2222	2025	90	340	249	141	58	72	0.00104		
4CA1HFU60 (swing bolts)	2255	2025	145	340	249	197	68	61			

\*Deduct 200mm for models without adjustable feet

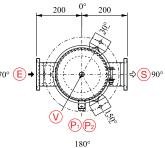








ORIENTATIONS



	SFARE SEALS KIT Containing.				
2 cov	er seals + 2 drain seals + 2 vent seals				
Material	Article code				
EPDM *	3KIELBV61WREC	*EPDM seals: compliant with the requirements of the FDA			
Viton	3KIVLBV61REC	ACS and 1935/2004 EU			
Nitrile	3KINLBV61REC				

Non-contractual document, subject to change without notice. Contact us for confirmation.