

SINGLE-CARTRIDGE FILTER VESSEL **MONO SERIES**



FILTER TO BE FITTED WITH

- All types of DOE cartridges, pleated or depth, consumable or metal, up to Ø70 mm (sheet FTQ/1CP/01E/A)
- One 10" or 20" cartridge, depending on the model

DESCRIPTION

- Quick-closure by V-clamp
- Easy to install thanks to the in-line inlet/outlet
- Fully drainable through bottom outlet
- Material: 316 stainless steel
- Seal: EPDM or Viton
- Connections: 1" BSP female
- Operating conditions:

Pressure: 7 bar max. at 75°C ATEX marking: on request

APPLICATION: Liquids, group 1 and 2 as per PED

2014/68EU

RECOMMENDED MAXIMUM FLOW RATE IN M3/H

Article code	Model	Cartridge	1-5 microns		+ 10 microns	
			Α	В	Α	В
4FCMONOT1E 4FCMONOT1V	MONOT1	10"	1	0.7	1.5	1.1
4FCMONOT2E 4FCMONOT2V	MONOT2	20"	2	1.4	3	2.3

CODING SYSTEM

4FCMONO Single-cartridge

filter series

Length of T1: 10"

T2: 20"

E : EPDM

Recommended flow rate for pressure drop of 0.150 bar Viscosity equivalent to that of water.

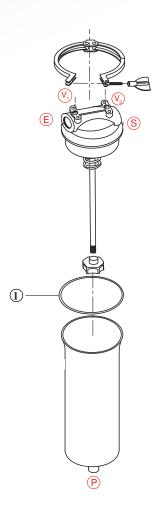
Cartridge: A=Pleated B=Depth

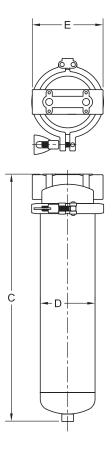
AS A MANUFACTURER, we can adapt the filters to your particular conditions. Our Design Office can design filters adapted to your usages.

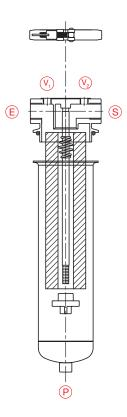


DIMENSIONS AND CONNECTIONS

Model	C (mm)	D (mm)	E (mm)	Weight (kg)	Vol. (L)	Inlet/Outlet © S	Vent (V, V ₂)	Drain P	
Mono T1	402	89	115	2.2	1.8	Ota DCD formula	Ø1/4" DCD formale	Ø1/2" BSP female	
Mono T2	656	89	115	2.8	3.2	Ø1" BSP female	Ø1/4" BSP female		







SPARE SEALS: One cover seal ①					
Material	Article code				
EPDM	2JTR43E				
Viton	2JTR43V				